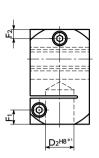
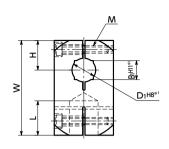
## FCTS-C T-Cross Clampers









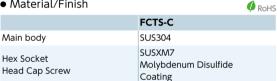


\*1: Dimensional allowance before slit machining.



- The clamper joints 2 shafts with T-shaped cross.
- Clamping Type. Mounting shaft and removing shaft are easy. Moreover this does not scratch the shaft.
- Space-saving layout is possible.
- Convenient for fixing of side guide and sensors of the conveyance line.
- Light aluminum and stainless steel with highly corrosion-resistant are standardized.
- Compatible with both round shaft and square
- All products are provided with hex socket head cap screw.

_			1 /	
•	MA	teria	ı∕⊢ın	ısn



Unit:mm

Part Number 1	Mass (g)	D1	D <sub>2</sub>	B1	A	w	L	н	F1	F <sub>2</sub>	M (Coarse)
FCTS-8-10-C	111	8	10		22	35	12.5	11	5.5	3.7	M3
FCTS-10-10-C	106	10	10	8	22	35	12.5	11	5.5	3.7	M3
FCTS-12-12-C	154	12	12	10	25	40	14.5	12.5	6	3.8	M3
FCTS-15-15-C	276	15	15	12	30	50	18	15.5	7	4.5	M4
FCTS-20-20-C	553	20	20	16	38	63	21.5	20	9	5.5	M5

<sup>•</sup> Use a long wrench to tighten the screw.

• Part number specification



Cleanroom Wash & Packaging Screw Length Adjustment Available / Add'l charge

Not Available



Laser Marking Available / Add'l charge

